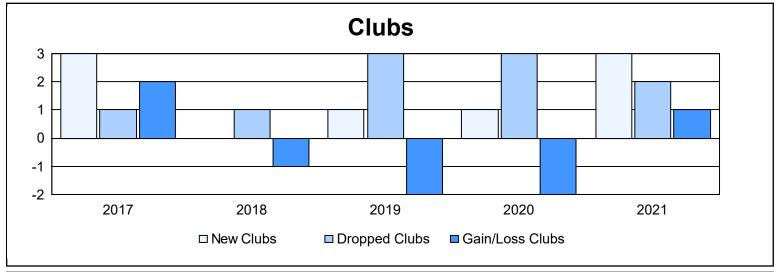
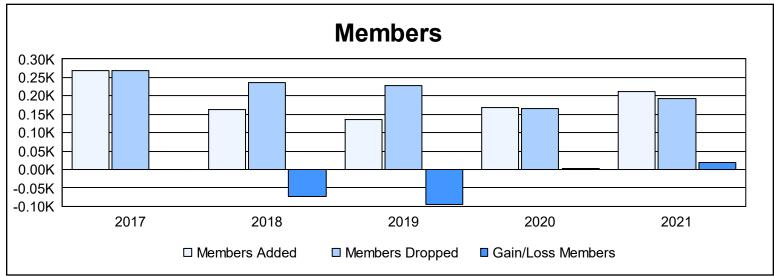
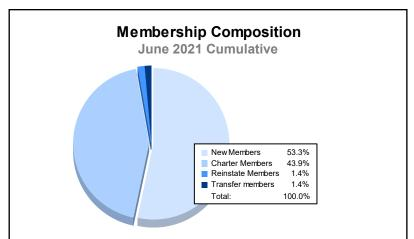
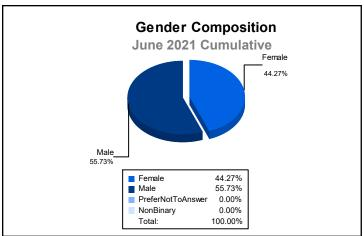
District LC 3 As of June 2021 Cumulative

Year	New Clubs	Dropped Clubs	Gain/ Loss Clubs	New Members	Charter Members	Reinstate Members	Transfer Members	Total Member Added	Total Members Dropped	Gain/ Loss Members
2016-2017	3	1	2	169	70	25	6	270	269	1
2017-2018	0	1	-1	150	2	7	3	162	236	-74
2018-2019	1	3	-2	95	23	4	13	135	229	-94
2019-2020	1	3	-2	136	24	4	4	168	166	2
2020-2021	3	2	1	113	93	3	3	212	193	19
Average	2	2	0	133	42	9	6	189	219	-29









MBR0065 Page 2 of 2 5/10/2022 2:54:24AM